Clutch/Brakes for Lawn & Garden Equipment





What makes **Warner Electric** Clutch/Brakes so superior to other brands?

Warner Electric's BBC-II Offers

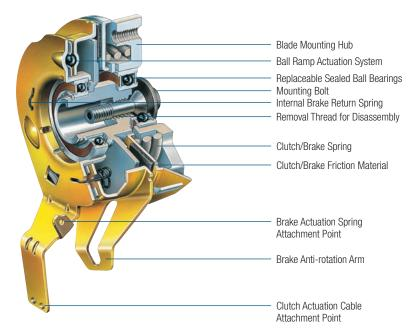
- Meets required ANSI/OPEI B71.1 standards
- 2 second blade stop capability
- Proven application through 7 HP / 21" blade diameters
- Two piece subassembly for quick installation
- Bolt which mounts hub to crankshaft is integral to unit
- Available with integral key or keyway
- Disassembles for ease of service
- Heavy-duty for residential and commercial applications
- Assembly/installation time dramatically reduced over competing designs
- No adjustment required
- Zinc/clear dichromate plating improves corrosion resistance

Warner Electric's MagStop® Offers

- Permanent Magnet Braking System
- Proven application through 37 HP / 96" decks
- 60-250 lb.ft. nominal static torque, depending on the model
- Preassembled one piece for quick installation
 - "D" drive mounting system provides means for crankshaft restraint while tightening mounting bolt to proper torque
 - Integral key
- Maintenance-free no adiustment
- Zinc/clear dichromate plating enhances corrosion protection and product appearance

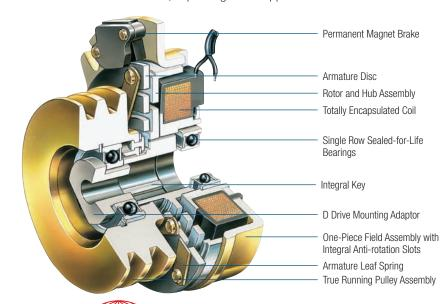
Blade Brake Design

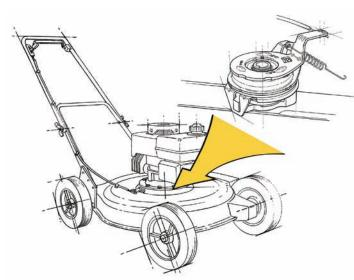
Blade Brake Clutches (BBCs) are engaged by actuating the operator presence lever and pushing the blade engagement handle. This action rotates the ball ramp mechanism, causing three small internal springs inside of the clutch/brake to lift the brake plate clear of the friction disk, assuring drag free, quiet operation. As the brake plate is released from the friction disk, a heavy coil spring at the base of the unit pushes the friction disk against the rotating input hub which is bolted to the engine's crankshaft. The clutch is then engaged and the blade rotates. Releasing the operator presence lever causes the loaded brake spring to rotate the ball ramp mechanism in the opposite direction, which forces the brake plate against the outer portion of the friction disk, releasing the clutch and braking the blade to a stop.



Permanent Magnet Design

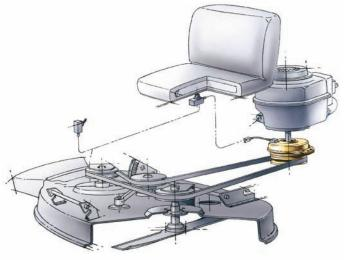
The MagStop clutch/brakes combine an electric friction clutch with a permanent magnet brake. Electric current applied to the clutch coil draws the armature to the rotating rotor, engaging the clutch and rotating the blade through the pulley. Stopping current flow to the coil causes the armature leaf springs to pull the backside of the armature (which acts as the braking surface) into contact with the permanent magnet braking surfaces so the braking torque generated by those magnets can stop the blade within three to seven seconds, depending on the application.





Maintenance-free Blade Brake Clutches for walk behind mowers

Warner Electric's Blade Brake Clutches (BBCs) are designed to provide operator safety through blade control on walk behind mowers. When the operator presence lever on the mower control handle is released, the BBC brakes the mower blade to a stop within two seconds.



MagStop PTO clutch/brakes for riding mowers provide engineered efficiency

Warner Electric's patented MagStop PTO clutch/brakes combine permanent magnet brake technology with an electric clutch to achieve high torque and maintenance-free operation in a compact package. MagStop is equally at home on either residential or commercial riding mowers with power ratings through 37 HP.

Full Line Overview

SERIES NUMBER	SERIES NAME	AVAILABLE TORQUE	CURRENT DRAW RANGE	AVAILABLE BORES*	PULLEY GROOVE AVAILABILITY	EXISTING PULLEY DIAMETERS**	ELECTRICAL CONNECTION	MOUNTING
5217-XX	RMS	60 & 80 ft.lb.	1.6 to 3.97 amps	1"	A, A/B, B	5.2 to 7.48"	Integral	Standard & Reverse
5219-XX	TG	105 & 125 ft.lb.	3.25 to 4.23 amps	1", 1-1//8"	A, A/B, B, 3V, 5L, 5V, HA	2.893 to 7.3"	Integral & Lead Wire	Standard & Reverse
5218-XX	CMS	175 & 200 ft.lb.	4.85 to 5.53 amps	1", 1-1/4"	A, A/B, B, 3V, 5L, 5V, HA, 8M, GT2	3.35 to 7.345"	Integral & Lead Wire	Standard & Reverse
5228-XX	CMS 250	225 & 250 ft.lb.	6.65 to 6.86 amps	1", 1-1/8", 1-1/4", 1-7/16"	A, A/B, B, C	6.121 to 7.153"	Integral & Lead Wire	Standard & Reverse
5227-XX	GT 300	300 ft.lb.	6.0 to 7.0 amps	1", 1-1/8", 1-1/4", 1-7/16"	A, B, C Flange	4.75 to 9.34"	Screw Terminal	Standard & Reverse

^{*} Other clutch bores may be available depending on application and yearly volume

CMS 250 Performance Specifications

LIFE	 B₁₀ life of 25,000 cycles at 2000 hours 				
APPLICATION SIZE ENGINE	• Up to 37 HP				
DECK	Commercial applications up to 96" decks				
	 Stop deck in less than 7.0 seconds for a minimum of 10,000 cycles 				
ENVIRONMENT	 Ambient – 40°F to +200°F 				
	 Bearing operating temperatures – 40°F to +350°F 				
OPERATING SPEED	Input speeds up to 3600 rpm				
ELECTRICAL SPECIFICATIONS	 System voltages of 12.0 to 14.0 volts with a steady state current between 6 to 7 amps 				

CMS 250 Key Features

Integral Key

- · Reduced material and labor costs
- Lower Part count
- Full length key to engage with D-drive spacer

D-Drive Spacer

- Lower Part count
- Easier assembly (no loose washer) and removal (for service)

Integral Connector

- Lower cost
- Minimizes clutch damage in case of belt failure
- No chance of ground drive pulley cutting into lead wire



^{**} Other pulley or flange configurations available depending on application and yearly volume

Commercial Mowers



The CMS 250 Series Commercial MagStop clutch/brakes are designed for heavyduty mowers with up to 96" decks and engines up to 37 HP. Rugged design for continuous duty and long life.



CMS 250 Clutch/Brakes



Featuring a high 300 ft.lb. torque capacity, GT 300 PTO clutch/brakes are rated to 40 HP. Units are simple to install and easy to operate.



GT 300 Clutch/Brakes

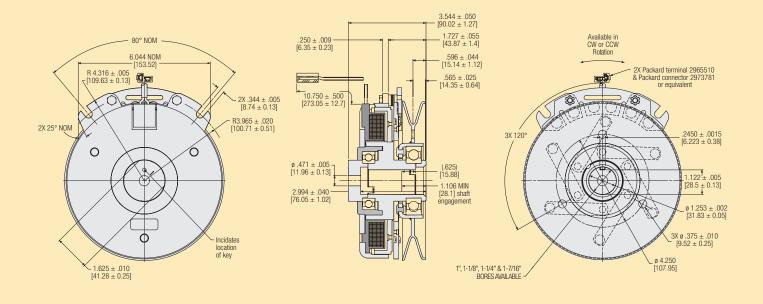


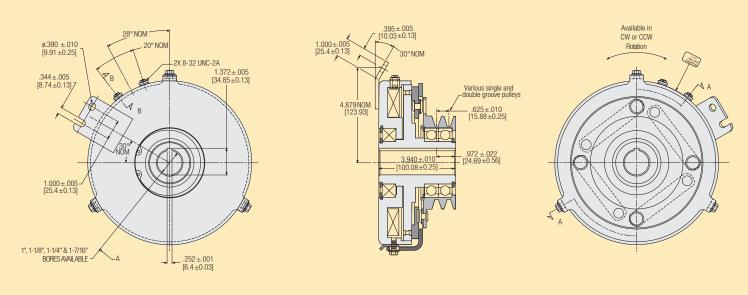
Commercial MagStop clutch/brakes for heavy-duty mowers for large grounds maintenance requirements. Rugged design for continuous duty, long life, and two frame sizes.

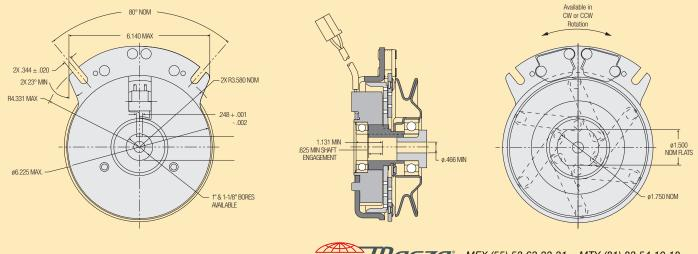


Commercial MagStop Clutch/Brakes

INDUSTRIAL DIST. AUTORIZADO QRO (442) 1 95 72 60 Ventas@industrialmagza.com







Garden Tractors



TG2000 incorporates the extended duty features of Warner Electric's Commercial MagStop clutch/ brakes into a design specifically for tractors, ZTR's and wide area mowers in this class.



TG2000 Clutch/Brakes

Lawn Tractors



Residential MagStop (RMS) clutch/brakes for mower decks and other implements controlled by a dashboard switch. No belt tighteners or mechanical linkage, simple electrical connection. Adjustment and maintenance free.



RMS Clutch/Brakes

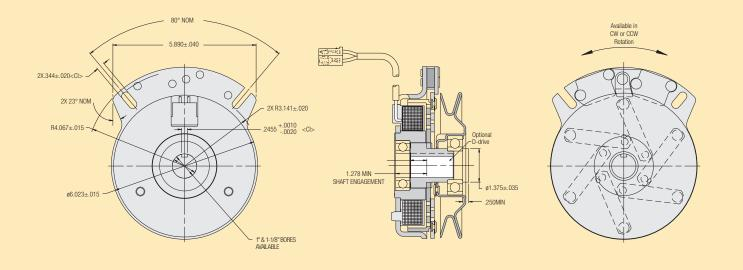
Walk Behind Mowers

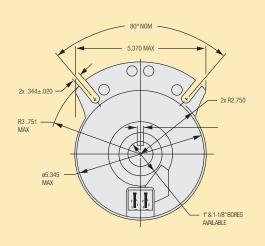


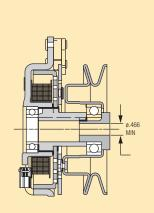
BBC-II clutch/brake allows motor to continue running while blade is stopped. Cable operated. No adjustment, maintenance free.

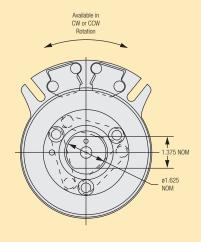


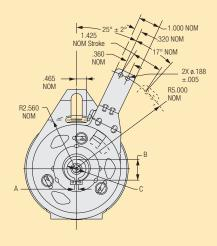
BBC-II Clutch/Brakes

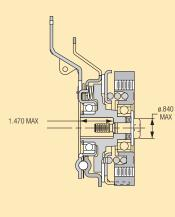


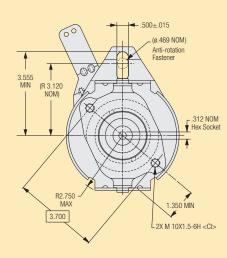












Altra Industrial Motion

Warner Electric

Electromagnetic Clutches and Brakes - USA

South Beloit, IL 815-389-3771

For application assistance: 1-800-825-9050

Electromagnetic Clutches and Brakes - Europe

St Barthelemy d'Anjou, France +33 (0)2 41 21 24 24

For sales office: +33 (0)2 41 21 24 76

Precision Electric Coils and Electromagnetic Clutches and Brakes - USA

Columbia City, IN 260-244-6183

Inertia Dynamics

Spring Set Brakes; Power On and Wrap Spring Clutch/Brakes

New Hartford, CT 860-482-4444

Matrix International

Electromagnetic Clutches and Brakes, Pressure Operated Clutches and Brakes

Brechin, Scotland +44 (0) 1356 602000

U.S. 815-389-3771

Warner Linear

Linear Actuators and Guideways - USA

Belvidere, IL 815-547-1106

For application assistance: 1-800-825-9050

TB Wood's

V-Belt Drives, Synchronous Drives and Flexible Couplings

Chambersburg, PA 717-264-7161

For assistance: 1-888-829-6637 Press #5 — Customer Service Press #7 - Mechanical Applications

Wichita Clutch and Industrial Clutch

Pneumatic and Oil Immersed Clutches and Brakes - USA

Wichita Falls, TX 940-723-3400

Pneumatic Clutches and Brakes - Europe

Bedford, England +44 (0)1234 350311

Twiflex Limited

Caliper Brakes and Thrusters Twickenham, England +44 (0) 20 8894 1161

Formsprag Clutch

Overrunning Clutches and Holdbacks

Warren, MI 586-758-5000

For application assistance: 1-800-927-3262

Marland Clutch

Roller Ramp and Sprag Type Overrunning Clutches and Backstops

Burr Ridge, IL 630-455-1752

Stieber Clutch

Overrunning Clutches and Holdbacks

Heidelberg, Germany +49 (0)6221 30 47 0

Boston Gear

Enclosed and Open Gearing, Electrical and Mechanical P.T. Components

Charlotte, NC 704-688-7300

For customer service: 1-800-825-6544 For application assistance: 1-800-816-5608

Huco Dynatork

Precision Couplings and Air Motors

Hertford, England +44 (0) 1992 501900

800-825-6544

Ameridrives Couplings

Gear Couplings, Mill Spindles, Universal Joints

Frie PA 814-480-5000

Bibby Transmissions

Disc, Gear, Grid Couplings, Overload Clutches

Dewsbury, England +44 (0) 1924 460801

Nuttall Gear and Delroyd Worm Gear

Worm Gear and Helical Speed Reducers

Niagara Falls, NY 716-298-4100

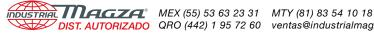
Saftek Friction

Non-asbestos Brake and Clutch

Telford, England +44 (0) 1952 581122

Altra Industrial Motion -Asia Pacific and Africa

China 852 2615 9313 Taiwan 886 2 2577 8156 Singapore 65 6487 4464 Thailand 66 2 322 5527 612 9894 0133 Australia S. Africa 27 11 918 4270



DIST. AUTORIZADO QRO (442) 1 95 72 60 ventas@industrialmagza.com



Warner Electric

449 Gardner Street • South Beloit, IL 61080 260-244-6183 • Fax 260-244-3928 www.warnerelectric.com

P-1698-WE 1/08 Printed in U.S.A.